

(Stock Symbol : 5907)



2023.12.14 INVESTOR CONFERENCE



DISCLAIMER

THE FUTURE OUTLOOK IN THIS PRESENTATION IS SUBJECTED TO RISKS, UNCERTAINTY, AND PRESUMPTIONS, PART OF WHICH ARE OUT OF OUR CONTROLS, AND THE OUTCOME MAY DEVIATE FROM THIS FUTURE OUTLOOK. THE COMPANY DOES NOT GUARANTEE THE ACCURACY OF THIS PRESENTATION, NOR WILL THE COMPANY BE RESPONSIBLE FOR UPDATING OR REVISING THE CONTENT OF THIS PRESENTATION. THE INFO CONTAINED IN THIS PRESENTATION WILL NOT EXPLICITLY OR IMPLICITLY EXPRESS OR GUARANTEE ITS ACCURACY, COMPLETENESS, OR RELIABILITY, NOR DOES IT REPRESENT THE COMPREHENSIVE ILLUSTRATION OF THE COMPANY, THE INDUSTRY, OR THE SUBSEQUENT MATERIAL DEVELOPMENT. THIS PRESENTATION AND ITS CONTENT SHALL NOT BE USED BY ANY THIRD PARTY WITHOUT THE COMPANY'S WRITTEN CONTENT.



Basic Info ■ Inception Date: 2002/5/21

■ Listed Date: 2012/6/6

■ Capital: NT\$1,955,310,000

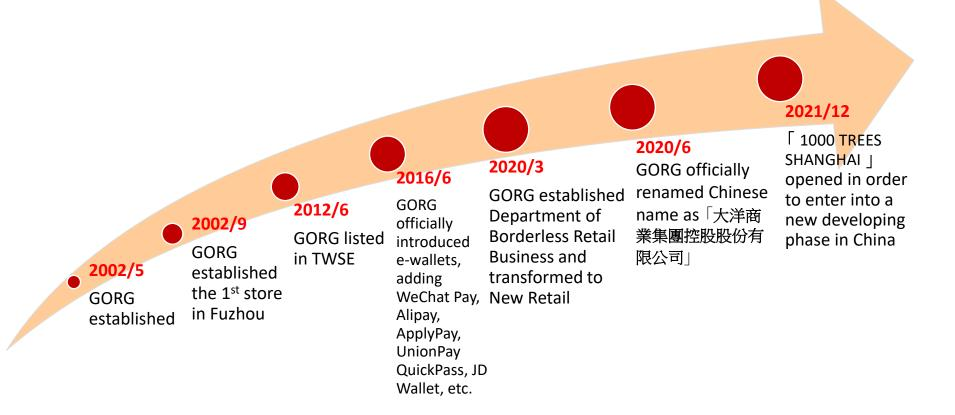
■ Stock Symbol: 5907

Business

Operation includes clothing, jewelry, cosmetics, footwear, sports goods, household and other products

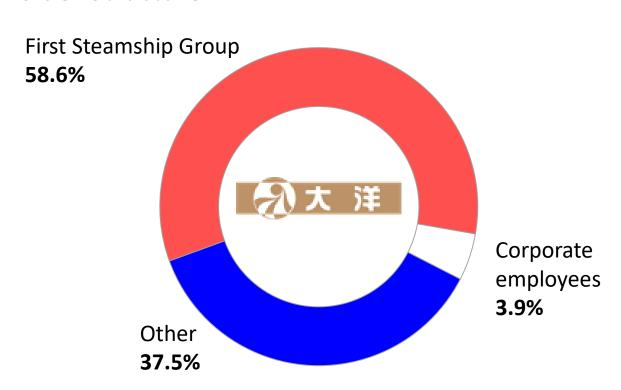


Events

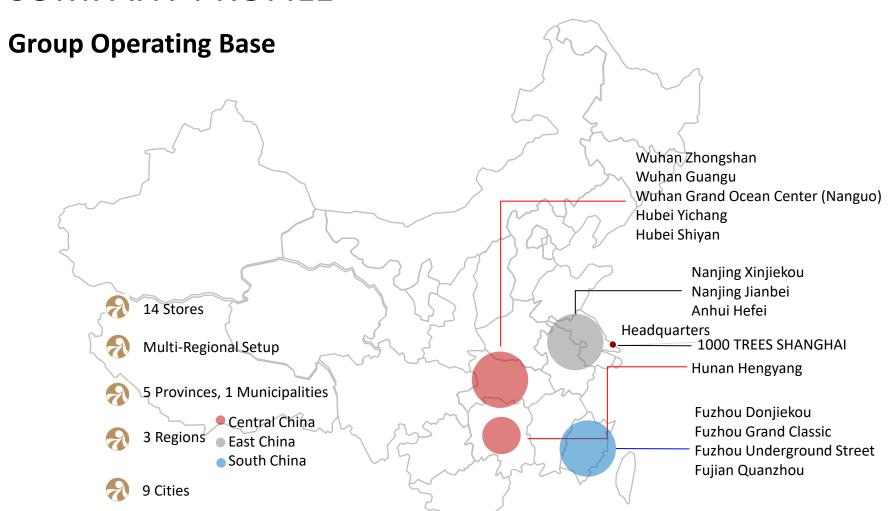




Shareholder Structure










Stores (Central China)



Wuhan Guangu Store



Hubei Shiyan Store



Wuhan Zhongshan Store



Wuhan Grand Ocean Center Store (Nanguo)



Hubei Yichang Store



Hunan Hengyang Store



COMPANY PROFILE Stores (East China)



Nanjing Jianbei Store



Nanjing Xinjiekou Store



Anhui Hefei Store



Stores (South China)



Fuzhou Donjiekou Store



Fuzhou Underground Street Store



Fuzhou Grand Classic Store



Fujian Quanzhou Store



COMPANY PROFILE Stores (1000 TREES SHANGHAI Store)









Ground Floor Area Under Operation (Central China)

Province/ Municipality	Branch	Ground Floor Area under Operation (Square Meters)	Self-Owned/Leasing
	Wuhan Zhongshan Store	55,186	Leasing
Hubei	Wuhan Guangu Store	34,432	Leasing
	Wuhan Grand Ocean Center (Nanguo)	69,114	Leasing
	Yichang Store	51,620	Leasing
	Shiyan Store	48,902	Self-Owned
Hunan	Hengyang Store	41,860	Self-Owned
Subtotal		301,114	



COMPANY PROFILE Ground Floor Area Under Operation (East China)

Province/ Municipality	Branch	Ground Floor Area under Operation (Square Meters)	Self-Owned/Leasing
Jiangsu	Nanjing Xinjiekou Store	54,566	Leasing
	Nanjing Jiangbei Store	41,954	Leasing
Anhui	Hefei Store	40,500	Leasing
Subtotal		137,020	



Ground Floor Area Under Operation (South China)

Province/ Municipality	Branch	Ground Floor Area under Operation (Square Meters)	Self-Owned/Leasing	
	Fuzhou Dongjiekou Store	29,644	Self-Owned	
Fujian	Fuzhou Grand Classic	38,590	Self-Owned	
	Jiaruixing Store	13,389	Leasing	
	Quanzhou Store	32,114	Self-Owned	
Subtotal		113,737		



Ground Floor Area Under Operation (Shanghai)

Province/ Municipality	Branch	Ground Floor Area under Operation (Square Meters)	Self- Owned/Leasing
Shanghai	1000 TREES SHANGHAI Store	108,073	Leasing



OPERATION STATUS

Unit: NTD thousand	2023 1-3Q	%	2022 1-3Q	%
Operating Revenues	2,811,795	100.00	3,223,386	100.00
Operating costs	484,505	17.00	594,723	18.00
Gross Profit	2,327,290	83.00	2,628,663	82.00
Operating Income	(10,359)	-	76,722	3.00
Non-op. Income & Exp.	(438,230)	-16.00	(320,138)	-10.00
Earnings before Tax	(448,596)	-16.00	(243,416)	-7.00
Income Tax Expenses	188,838	7.00	155,155	5.00
Net Income	(637,427)	-23.00	(398,571)	-12.00
EPS (NTD)	(3.26)		(2.04)	



OPERATION STATUS

Unit: NTD thousand	2023/9/30	%	2022/9/30	%
Total asset	26,897,010	100.00	26,377,636	100.00
Cash and cash equivalents	1,444,939	5.00	1,889,955	7.00
Net accounts receivable	242,390	1.00	229,280	1.00
Net property, plant and equipment	6,208,390	23.00	6,470,951	25.00
Right-of-use asset	12,298,719	45.00	11,504,636	44.00
Other current and non-current assets	6,702,572	26.00	6,282,814	23.00
Total liabilities	20,188,618	75.00	18,602,802	71.00
Current liabilities	6,317,017	23.00	5,473,636	21.00
Non-current liabilities	13,871,601	52.00	13,129,166	50.00
Shareholders' equity	6,708,392	25.00	7,774,834	29.00





Thank You

GRAND OCEAN RETAIL GROUP LIMITED Company Website http://www.grandocean.com.tw/